

Daily Derivatives & Market Report

CONTENTS

Page No.	Particulars
2	Market Summary
3	Nifty Futures – Derivatives Snap
4	Bank Nifty Futures – Derivatives Snap
5	Activity in Nifty Options
6	What do Nifty Technical suggest
7	Derivative Analysis
8	Disclaimer

Index Trend Analysis

Pivot(Daily)	Close	S2	S1	Pivot	R1	R2	Daily	Weekly	Monthly
Nifty	10727	10587	10657	10699	10769	10811	Neutral	Sell	Buy
Sensex	35695	35245	35470	35607	35832	35969	Neutral	Sell	Buy
Nifty Futures	10778	10634	10706	10750	10821	10865	Neutral	Neutral	Buy
Bank Nifty	27195	26783	26989	27132	27338	27480	Buy	Buy	Buy
CNX IT	14146	13754	13950	14155	14351	14555	Sell	Neutral	Neutral
CNX Midcap	17637	17382	17509	17585	17713	17788	Neutral	Neutral	Neutral
CNX Small Cap	6382	6273	6327	6357	6412	6442	Neutral	Neutral	Sell



Market Summary

Domestic Indices	Close	Points	% Chg
SENSEX	35695.1	181.4	0.5
NIFTY	10727.4	55.1	0.5
MIDCAP	15147.6	71.7	0.5
SMLCAP	14592.4	19.7	0.1
BSEFMC	11710.5	-14.3	-0.1
AUTO	19894.2	83.6	0.4
POWER	1966.2	18.9	1.0
REALTY	1825.2	12.5	0.7
BSE IT	13894.8	-161.4	-1.2
BANKEX	30438.1	284.8	0.9
OILGAS	13510.7	110.5	0.8
METAL	11240.2	159.8	1.4

Currency Futures	Close	Pre. Pts	% Chg
29-Jan-19 EUR-INR	79.93	80.06	-0.16
29-Jan-19 USD-INR	69.88	70.34	-0.67
29-Jan-19 GBP-INR	88.66	88.44	0.25
29-Jan-19 JPY-INR	64.82	65.50	-1.04

Advance/ Decline	Adv	Dec	Un Ch.
NSE	878	893	109
BSE	1288	1319	158

FII/DII Capital Mkt*	Buy	Sell	Net
FII	3131	3288	(158)
DII	2844	2603	241

*NOTE: - FII AND DII data figure is provisional

Market Commentary

Indian equity bourses bounced back to green on the last trading day of the week, with Sensex and Nifty closing with gains of over a half percent. Key equity indices made a positive start but failed to retain gaining momentum, as India's services sector activity fell in month of December, as growth of new work and activity moderated from November's recent high. As per the survey report, the seasonally adjusted Nikkei Services Business Activity Index slipped to 53.2 in December from 53.7 in November. Further, the Nikkei India Composite PMI Output Index -- which measures both manufacturing and services -too eased to 53.6 in December from 54.5 in November. Domestic sentiments also got affected with a private report that despite crossing the Rs 1-trillion mark twice this year, the goods and services tax (GST) collections are running well behind the budgeted target. As opposed to a monthly target of Rs 1.04 trillion, the monthly run rate adjusting for refunds, works out to around Rs 89,600 crore. This could force the government to either cut its capital expenditure this year or roll over spending on account of subsidies to next year in order to meet the fiscal deficit target.

But, in noon deals, the markets bounced back to end the session in green, aided by Finance Minister Arun Jaitley's statement that enacting the Insolvency and Bankruptcy Code (IBC) has helped lenders get Rs 80,000 crore in 66 cases and another about Rs 70,000 crore is likely to be recovered in the remaining months of the current financial year.

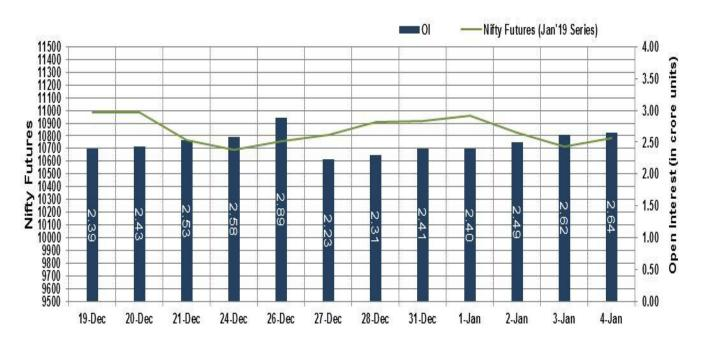
Market Turnover & FII Derivative Data

Market TO	Current	Previous	Net%
BSE CASH	2251	2210	2
NSE CASH	28006	27159	3
NSE FO	687035	1881982	(63)

FII Derivatives	Buy	Sell	Net
Ind. Futures	2874	3225	(351)
Ind. Options	87925	88587	(662)
Stk. Futures	12590	12445	145
Stk. Options	6117	5985	132



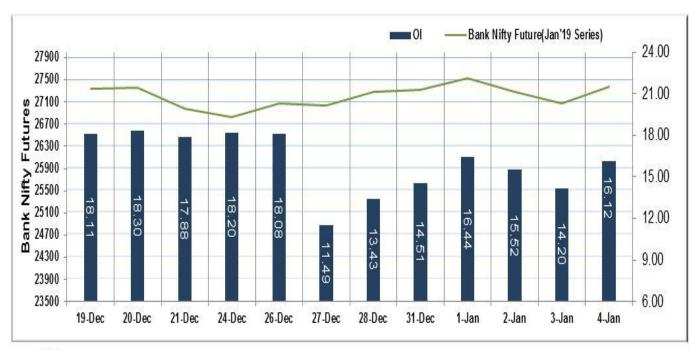
Nifty Futures

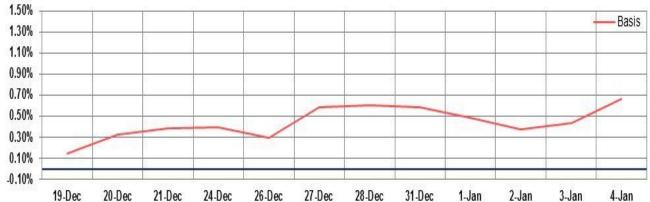






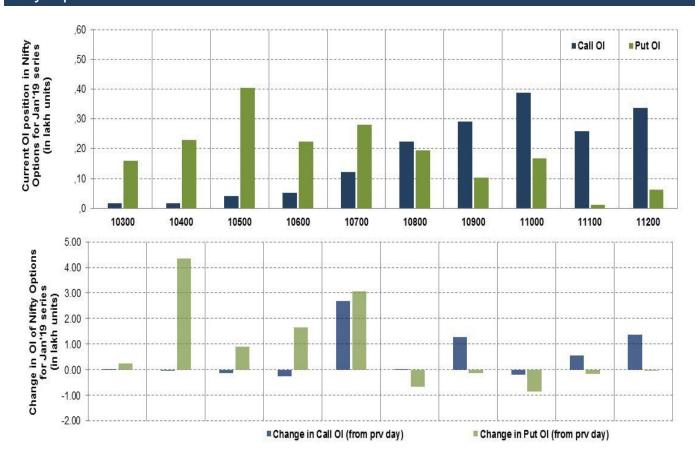
Bank Nifty Futures







Nifty Options



Note – Change in OI of Nifty Options refers to change from previous trading day Source-NSE, SIHL Derivatives Research (Institutional Equities)

- → Among Nifty calls 11,000 SP from the Jan month expiry was the most active call with a reduction of 0.02 million in open interest.
- → Among Nifty puts, 10,500 SP from the Jan month expiry was the most active put with an addition of 0.09 million open interests.
- \rightarrow The maximum OI outstanding for Calls was at 11,000 SP (3.89mn) and that for Puts was at 10,500 SP (4.05mn)



Nifty Technical & Indices Levels



Nifty Cash prices have settled at 10727.35 up by 0.52 percent from the previous close. On the upper side it has resistance of 10800 and 10850 levels, while lower side it has support of 10650 and 10600 levels. Intraday traders should be cautious and take position accordingly.



Fresh Longs ↑ Open Interest ↑ Pr					
Script	Prev. OI	Cur. OI	% Chg. OI	LTP	Price % Chg
CANBK	10,644,000	11,630,000	9.26	284.65	2.45
TATACHEM	2,364,750	2,523,750	6.72	703.55	0.80
IDBI	29,390,000	31,360,000	6.70	61.80	0.57
VEDL	38,113,300	40,555,900	6.41	194.30	2.94
Short-Covering ↓ Open Interest	Price				
Script	Prev. OI	Cur. OI	% Chg. Ol	LTP	Price % Chg
IGL	5,150,750	4,908,750	-4.70	278.15	1.40
SIEMENS	1,878,800	1,778,150	-5.36	1061.10	1.92
CONCOR	2,332,500	2,192,500	-6.00	679.70	1.29
CHENNPETRO	1,157,400	1,083,600	-6.38	287.55	2.92
Fresh Shorts ↑ Open Interest ↓ P	rice				
Script	Prev. OI	Cur. OI	% Chg. OI	LTP	Price % Chg
MINDTREE	2,227,800	2,871,000	28.87	817.30	-2.07
PETRONET	11,118,000	12,192,000	9.66	222.10	-3.33
INDUSINDBK	6,338,700	6,836,700	7.86	1558.65	-0.75
SHREECEM	74,850	80,000	6.88	16824.40	-0.96
Long Unwinding → Open Interest	↓ Price				
Script	Prev. OI	Cur. OI	% Chg. OI	LTP	Price % Chg
RAMCOCEM	715,200	704,000	-1.57	629.85	-0.28
PIDILITIND	2,771,500	2,723,000	-1.75	1112.60	-0.11
TATACOMM	2,357,000	2,315,000	-1.78	534.05	-0.77
INFIBEAM	11,708,000	11,488,000	-1.88	45.45	-0.33



Disclaimer:

The Information provided by SMS or in newsletter or in any document has been prepared by Shah Investor's Home Ltd (SIHL). The Information provided by SMS or in newsletter does not constitute an offer or solicitation for the purchase or sale of any financial instrument or as an official confirmation of any transaction. The information contained herein is from publicly available data or other sources believed to be reliable, but we do not represent that it is accurate or complete and it should not be relied on as such. SIHL or any of its affiliates/ group companies shall not be in any way responsible for any loss or damage that may arise to any person from any inadvertent error in the information contained in this report or SMS. This Information provided by SMS, reports or in newsletter is provided for assistance only and is not intended to be and must not alone be taken as the basis for an investment decision. The user assumes the entire risk of any use made of this information. Each recipient of this Information provided by SMS, report or in newsletter should make such investigation as it deems necessary to arrive at an independent evaluation of an investment in the securities of companies referred to in this information provided by SMS, report or in newsletter (including the merits and risks involved), and should consult his own advisors to determine the merits and risks of such investment. The investment discussed or views expressed may not be suitable for all investors. This information is strictly confidential and is being furnished to you solely for your information.

The information should not be reproduced or redistributed or passed on directly or indirectly in any form to any other person or published, copied, in whole or in part, for any purpose. The information provided by report or SMS is not directed or intended for distribution to, or use by, any person or entity who is a citizen or resident of or located in any locality, state, country or other jurisdiction, where such distribution, publication, availability or use would be contrary to law, regulation or which would subject SIHL and affiliates/ group companies to any registration or licensing requirements within such jurisdiction. The distribution of this Information provided by SMS or in newsletter in certain jurisdictions may be restricted by law, and persons in whose possession this Information provided by SMS or in newsletter comes, should inform themselves about and observe, any such restrictions. The information given or Information provided by SMS, report or in newsletter is as of the date of the issue date of report or the date on which SMS provided and there can be no assurance that future results or events will be consistent with this information. This information is subject to change without any prior notice. SIHL reserves the right to make modifications and alterations to this statement as may be required from time to time. However, SIHL is under no obligation to update or keep the information current.

Nevertheless, SIHL is committed to providing independent and transparent recommendation to its client and would be happy to provide any information in response to specific client queries. Neither SIHL nor any of its affiliates, group companies, directors, employees, agents or representatives shall be liable for any damages whether direct, indirect, special or consequential including lost revenue or lost profits that may arise from or in connection with the use of the information. Past performance is not necessarily a guide to future performance. The disclosures of interest statements incorporated in the Information provided by SMS, report or in newsletter are provided solely to enhance the transparency and should not be treated as endorsement of the views expressed in the report. The analyst for this report certifies that all of the views expressed in this report accurately reflect his or her personal views about the subject company or companies and its or their securities, and no part of his or her compensation was, is or will be, directly or indirectly related to specific recommendations or views expressed in this report.

About Us:

Shah Investor's Home Ltd (SIHL) is an ISO 9001:2008 Certified financial Services Company established in 1994 at Ahmadabad, Gujarat. Customer satisfaction is guaranteed through our diversified product portfolio, professional management and customer first attitude. SIHL was the first broking house in Gujarat with membership in National Securities Depository Ltd (NSDL) and was the first broking name providing services in NSE F&O in Ahmedabad. Today, SIHL ranks among the top most players in Gujarat in retail stock broking area with 45 branches, 350 franchisee across India and providing service to more than 1.25.000 clients.